

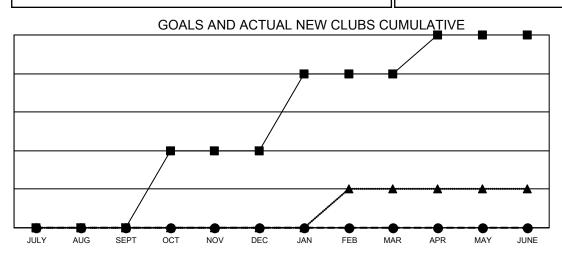
## GAT MONTHLY MEMBERSHIP PROGRESS REPORT

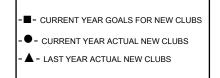
Multiple District 12

LOCATION: TENNESSEE

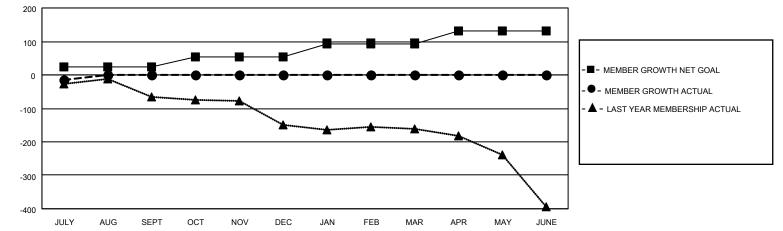
Results as of: 7/31/2020

Clubs				Members			
	RESULTS FOR	R 2020-2021		RESULTS FOR 2020-2021			
QUARTER	NEW CLUB GOAL	NEW CLUBS	DROPPED CLUBS	QUARTER MEME	BER GROWTH NET GOAL	MEMBER GROWTH ACTUAL	DROPPED MEMBERS ACTUAL (including transfers)
JULY/AUG/SEPT	0	0	0	JULY/AUG/SEPT	24	34	41
OCT/NOV/DEC	2	0	0	OCT/NOV/DEC	29	0	0
JAN/FEB/MAR	2	0	0	JAN/FEB/MAR	41	0	0
APR/MAY/JUNE	1	0	0	APR/MAY/JUNE	38	0	0









DROPPED CLUBS: 0	13 CLUBS OF 199 ADDED 1 OR MORE NEW MEMBERS	GENDER DISTRIBUTION		
		MALE 2,790 (63.76%)		
	1	FEMALE 1,586 (36.24%)		
DROPPED MEMBERS				
DECEASED 7	CLICK HERE FOR CUMULATIVE	TOTAL FAMILY UNIT MEMBERS	967	
CLUB CANCELLED 0	MEMBERSHIP DATA	FAMILY MEMBERS PAYING HALF DUES		
OTHER 34				
TOTAL 41				